111



CHAIR COLLECTION



# Step into the world of Wendelbo



We invite you to take a seat and delve into our full collection of upholstered dining and bar seating typologies. Whether it is for commercial or residential spaces, our range promises unparalleled comfort for hours on end.

# Table of contents

- 8 Event
- Panorama Dine
- Sinum
- Folium
- Ovata
- Sepal
- Mono
- Versu
- Product index





# Guided by embracing curves carefully sculpted with the human body in mind

Informed by generous layers of padding and richly detailed upholstery, our seating collection has been considered to the last detail. All our chairs are tightly upholstered, prompting easy maintenance, and shaped with armrests that embrace any table style - be it in the restaurant, the conference room, the hotel room or in the haven of the home.



Coin Dining Table / 365 North Sinum Dining Chair / Hoffmann Kahleyss Design




# **Event**

Designed by Tristan Lohner





At first glance, the Event Chair by Tristan Lohner appears visually simple in its design. Still, after closer inspection and especially when in use, the design's understated yet well-considered detailing reveals. Sculpted with the human body in mind, the shell draws you in, supporting and encapsulating you while seated. Almost resembling a pebble beautifully worn by the action of water, the smooth and tightly upholstered seat cushion ensures unequalled comfort.










#### Working wonders for any event

The chair is offered with legs in black powder-coated steel as well as brown and black stained oak. The outer sides of the oak legs are rounded, whilst the inner part is plane and meets the wooden seat frame in an elegant curve. With an almost invisible transition between the upholstered seat and the legs, the steel version adds a more graphic character to the design, further accentuated by its slim and tapered profile.





# Panorama Dine

Designed by Jonas Wagell





#### Panorama in petite proportions

Guided by the distinctive design language, Jonas Wagell has reiterated the Panorama concept into a comprehensive Dine collection, featuring a modular sofa, compact chair, and pouf. This curated collection facilitates the creation of creative seating sequences, showcasing adaptability across various commercial environments.








# Sinum


Designed by Hoffmann Kahleyss Design

Imagined by Hoffmann Kahleyss Design, the Sinum Chair is defined by an airy aesthetic and a generously upholstered shell, held in a gentle grip by a frame in black powder-coated steel. Deriving from the Latin word for 'pocket', the Sinum Chair aptly takes up little space in a room - be it the conference room, the hotel room, or the dining room. The seat is characterised by a curved pocket of padding, enclosed by either low or high armrests sloping upwards to the slightly tilted backrest that equally supports an upright and more laid-back seating position.
















# Folium

Designed by Mario Ferraini

On his initial thoughts for the design, Mario Ferrarini ponders: "I was looking out my window on an autumn day, mesmerized by the sight of leaves tumbling towards the ground from above and, particularly so, the visual effect of two leaves landing close to one another with their shapes almost overlapping. This gave me the idea for the lines of the curved seat and back of Folium."





#### **Folium Dining Chair**

The Folium Dining Chair pulls references from nature's foliage while elevated by the bold steel base, bringing an extensively durable character to its exquisite look. The design infuses its surroundings with quiet yet impressive comfort.

#### **Folium Bar Stool**

With its long, slender legs acting as the base of the design, the Folium Bar Stool adds a light breeze of modern refinement to any interior setting, be it at home, in a restaurant, or in an open-plan workspace.







# Ovata

Designed by Note Design Studio



For Note Design Studio, the overarching goal with the Ovata series was to create something that looked, felt, and spoke through the language of comfort and the result is accordingly a seating collection that promises comfortable seating for hours and hours on end.





Defined by the pleated, oval-shaped backrest that gently embraces the rounded seat cushion, the design of the Ovata Dining Chair is inspired by the strong yet softly curved leaves of the succulent from which the design takes its name.



Ovata Dining Chair / Note Design Studio
Ovata Dining Table / Note Design Studio
Root Table / 365 North



#### **Ovata Bar and Counter Stool**

With the Ovata Bar and Counter Stool, the Ovata series has welcomed two additional designs to the family. Carefully dressed in the finest tactile fabrics and reiterating the signature pleated detailing at the backrest, the designs prompt a sensorial experience, that will make one feel at ease when seated – conversing, working, or sharing meals. To further ensure the design's durability, the foot support has been reinforced with a discrete aluminium profile, stained to blend in with the tone of the wood.



# Sepal

Designed by Luca Nichetto





Though deceptively simple in its design, the Sepal Dining Chair features a wealth of details. From the fine, lightweight frame in black powder-coated steel to the precision-made tailoring of the upholstered interior, the latter ensures unparalleled seating comfort for hours on end.





# Mono Designed by 365 North



Featuring gentle curves, the armrests seamlessly complement various table styles, ensuring the design effortlessly suits a wide range of settings, including homes, offices, hospitality venues, and educational institutions.



Available with three different bases, all adding lightness to the spacious design of the shell, there truly is a Mono Chair for any purpose. A slight tilt in the front and back of the shell provides pleasant seating comfort braced by a thinly upholstered corpus, circumventing those hard edges against the back or thighs.











# Versu

Designed by 365 North

Shaped armrests and a soft, sculpted shell characterise the Versu Chair. The chair is available with two distinctive bases in black powder-coated steel: a tubular sled base and a tube frame with subtly united rounded legs. Prompting a gentle and harmonic idiom, both frames add lightness to the generously upholstered shell, further enriched with a stitched detail at the back.

# Product index

## Event /

#### LEGS

V1

Black stained solid oak

Dark brown stained solid oak



V2:

Black powder-coated steel



#### SEAT CUSHION

High-resilient, variable density, polyurethane foam with dacron padding

#### BACK

High-resilient, variable density, polyurethane foam with dacron padding

#### COVER

Fixed

#### MAINTENANCE

To ensure the longevity of your product, please follow our care and maintenance guides. All guides can be downloaded at wendelbo.com/care

#### Chair V1






#### Chair V1 with armrest

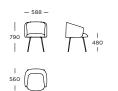




#### Chair V2



#### Chair V2 with armrest



## Folium /

#### LEGS

Black powder-coated steel
Dark brown powder-coated steel



#### STRUCTURE INTERIOR

Frame made of plywood

#### STRUCTURE PADDING

High-resilient, polyurethane foam

#### COVER

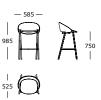
Fixed

#### Dining chair





#### Bar stool



#### SEAT

High-resilient, variable density, polyurethane foam

#### BACK

High-resilient, variable density, polyurethane foam with dacron padding

#### LEATHER PIPING

Parma leather Black or Mocca



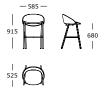
#### MAINTENANCE To ensure the lor

To ensure the longevity of your product, please follow our care and maintenance guides. All guides can be downloaded at wendelbo.com/care

#### Lounge chair



#### Counter stool



## Mono /

#### LEGS

**V1**: Powder-coated steel



**V2**: Black powder-coated steel



**V3**: Black stained oak



#### SHELL

PP-plast / Fibreglass

Black White

Cool grey



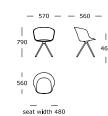
#### OUTDOOR

Mono V1 is suitable for outdoor


#### MAINTENANCE

Clean with a soft damp cloth. To ensure the longevity of your product, please follow our care and maintenance guides. All guides can be downloaded at wendelbo.com/care

#### Mono V1



#### Mono V2



#### Mono V3



#### Seat pad



## Ovata /

#### LEGS

Oak veneer and solid oak Black or dark brown stained



#### COVER

Fixed

#### SEAT

High-resilient, variable density, polyurethane foam with dacron padding

#### BACK

High-resilient, variable density, polyurethane foam with dacron padding

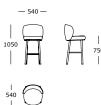
#### MAINTENANCE

To ensure the longevity of your product, please follow our care and maintenance guides. All guides can be downloaded at wendelbo.com/care


#### Dining chair



#### Bar stool



#### Counter stool



### Panorama Dine /

#### LEGS

Black stained solid oak

#### STRUCTURE INTERIOR

Frame made of solid wood and MDF with webbing spring system

#### STRUCTURE PADDING

High-resilient, variable density, polyurethane foam with dacron padding

#### SEAT

High-resilient, variable density, polyurethane foam with dacron padding

#### BACK

High-resilient, variable density, polyurethane foam with dacron padding

#### COVER

Fixed

#### MAINTENANCE

To ensure the longevity of your product, please follow our care and maintenance guides. All guides can be downloaded at wendelbo.com/care

# Compact chair -480 - seat depth -440 - -530

# Sepal /

#### LEGS

Black powder-coated steel



#### STRUCTURE INTERIOR

Frame made of solid wood and MDF with elastic webbing and high-density foam profiles on top

#### STRUCTURE PADDING

High-resilient, variable density, polyurethane foam

#### BACK

High-resilient, variable density, polyurethane foam. Wrap of fibrefill on top

#### SEAT

High-resilient, variable density, polyurethane foam. Wrap of fibrefill on top

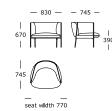
#### COVER

Fixed



2 seater

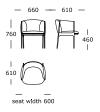
#### Lounge chair



#### MAINTENANCE

To ensure the longevity of your product, please follow our care and maintenance guides. All guides can be downloaded at wendelbo.com/care

#### Dining chair



# Sinum /

#### LEGS

Black powder-coated steel



#### STRUCTURE INTERIOR

Frame made of metal and plywood

#### STRUCTURE PADDING

High-resilient, polyurethane foam

#### SEAT

High-resilient, variable density, polyurethane foam

#### BACK

High-resilient, variable density, polyurethane foam with dacron padding

#### COVER

Fixed

#### MAINTENANCE

To ensure the longevity of your product, please follow our care and maintenance guides. All guides can be downloaded at wendelbo.com/care

#### Dining chair





#### Dining chair with armrest



# Versu /

#### LEGS

Black powder-coated steel
V1: Sled base
V2: Tubular base



#### STRUCTURE INTERIOR

Frame made of plywood

#### STRUCTURE PADDING

High-resilient, variable density, polyurethane foam

#### SEAT

High-resilient, variable density, polyurethane foam. Cover of fibrefill on top

#### COVER

Fixed

#### MAINTENANCE

To ensure the longevity of your product, please follow our care and maintenance guides. All guides can be downloaded at wendelbo.com/care

#### Chair V1





#### Chair V2



WENDELBO